

eNC5Q Test File Formats—Step by Step Guide

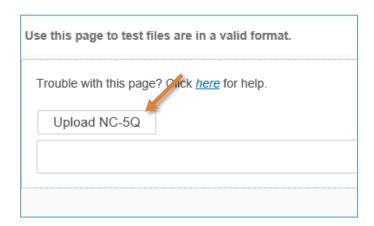
This section walks you through testing file formats for an NC-5Q file upload submission in the eNC5Q Application.

You can test file formats by clicking on **Test File Formats** in eNC5Q Application.



Step 1: Create a text (.txt) file using the file formats on the NCDOR website.

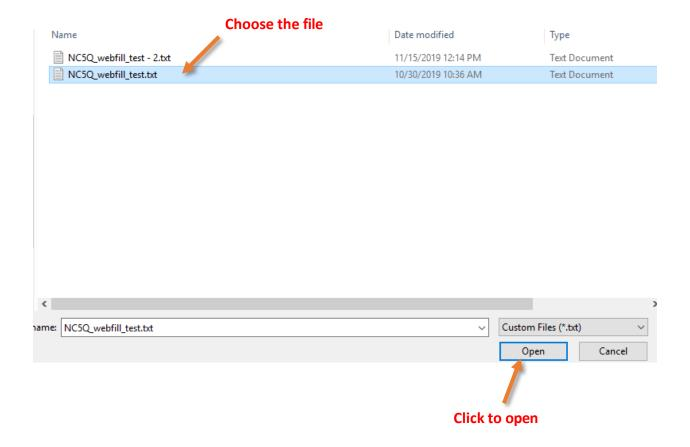
Step 2. On the Test Files screen, select Upload NC-5Q.



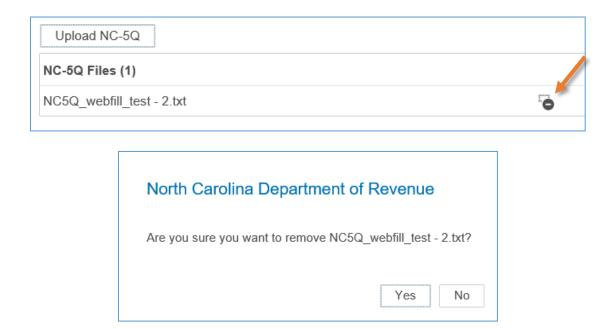
Step 3. A new window will pop up. Choose the file you want to upload. Click **Open** to add the file. The files you add will appear in a table below the upload buttons. Keep in mind:

- All files must be .txt files
- There are no file size limitations for the eNC3 application, but your browser may have a
 2 GB limitation

Contact Us Page 1 of 4

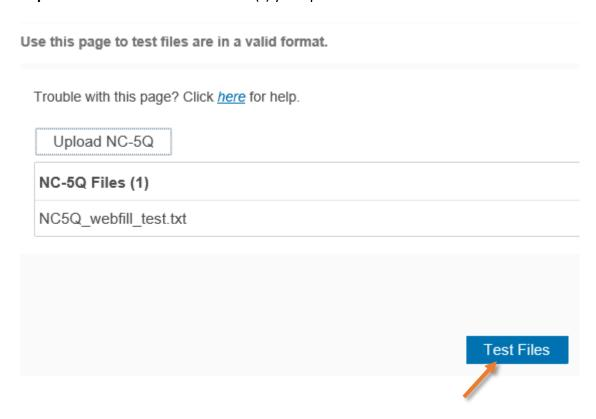


Use the minus (-) button next to the text file to delete a file. A confirmation box will appear, select **Yes** if you want to remove the file, or **No** to keep the file.



Contact Us Page 2 of 4

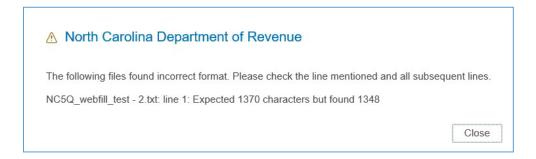
Step 4. Click **Test Files** to test the file(s) you uploaded.



Step 5. If there are no errors with your file, a popup box will confirm that all your file(s) are formatted correctly.



If there is an error, you will receive a message explaining the error in your files. Error messages look like this:



Contact Us Page 3 of 4

If there is an error with your file you can:

- Determine where the error occurred by reviewing the error message and correct your file accordingly
- If you used software to create the file, contact the software provider
- If you are unable to resolve the issue, you can opt to manually enter form information

Use the **Back** button to return to the eNC5Q homepage when you finish. Keep in mind that the Test Files screen is only used to test your files, not upload files. Use the **New Submission** button to upload and submit files.

Additional Resources:

- How to enter submitter information
- How to make a file upload or manual entry submission
- How to review and complete your submission

Need Additional Assistance?

For **Technical Assistance** call 1-877-308-9103 or email to eNC3@ncdor.gov. Emails should include a descriptive title in the subject line, including the Submission ID if your inquiry is related to a specific submission. Allow 3 to 5 business days for a response to your email.

Contact Us Page 4 of 4