
Billboard Structures Valuation Guide

2013

(Effective for Tax Year 2013)



North Carolina Department of Revenue Local Government Division Property Tax Section

Overview

Based on the experience gained with the implementation of the first Billboard Structures Valuation Guide, we have made revisions to the current manual to reflect the changes in costs associated with the construction of billboards. We feel these changes will simplify the valuation process used by the local taxing jurisdictions and enhance the uniformity and accuracy in the valuation of outdoor advertising for mass appraisal purposes. In this manual, the base cost has already been determined with the additional improvements included in square foot base cost. This cost per square foot has been extended out to a total value for each specific class with the billboard structure categorized by type of construction, size, and height above ground level. In addition, a current depreciation schedule has been provided at the back of the manual. The appraiser will locate the type and size of each billboard, make any necessary construction adjustments, and then apply the appropriate depreciation to come up with the billboard value for assessment purposes.

The Billboard Structures Valuation Guide is effective for January 1, 2013. The methodology is based on current data and is not applicable to prior years. Counties adopting these schedules should also consider this as a guide for the mass appraisal of billboards, understanding that it will not cover every possible sign type and configuration. The appraiser may need to make additional adjustments for location, conditions, and other structures not covered by these schedules.

The values provided in the classification tables on pages 11 through 16 reflect the cost conversion factor as determined from the data made available in the Producer Price Indexes prepared by the Bureau of Labor Statistics. This factor will take into consideration any changes in the cost to construct billboards and will keep the manual updated on a yearly basis.

An Introduction to Billboards

An outdoor advertising sign in the form of a billboard consists of at least one display panel and the supporting framework. Billboards may be freestanding, mounted to buildings, or attached to other structures. Modern billboards conform to engineering standards and are constructed of steel, while older billboard structures are made of wood or angle iron frames. A billboard may be smaller than the permitted size. This allows for the addition of a cutout or extension within the square foot envelope of the permitted area. Billboards vary in display position and size, but the industry standard display faces include:

6 ft. x 12 ft. = 72 square feet	10.5 ft. x 36 ft. = 378 square feet
8 ft. x 12 ft. = 96 square feet	12 ft. x 40 ft. = 480 square feet
10 ft. x 22 ft. = 220 square feet	14 ft. \times 48 ft. = 672 square feet
10 ft. x 24 ft. = 240 square feet	16 ft. x 60 ft. = 960 square feet
12 ft. x 25 ft. = 300 square feet	20 ft. x 50 ft. = $1,000$ square feet

The typical arrangements of display faces include: single face, back-to-back, or V-build, side-by-side, stacked, and tri-build configurations.

Billboard companies enter into sales contracts for advertising space on their billboards. Advertisements are designed and/or produced by a billboard company or an advertising agency in response to client specifications. Advertising space is often marketed for a group of billboards rather than for a single billboard. Group sales are called "showings." Showings are based on demographic information and are designed to target a market with a specified level of advertising exposure. The client has no interest in the real property.

Billboard sites are typically leased from an unrelated third party who owns the land or structure to which the billboard is affixed. The owner of the site generally has no interest in the billboard structure. A billboard site, the land or structure upon which a billboard is situated, is generally limited to an area large enough to accommodate the billboard structure and foundation, as well as enough space to provide for service and maintenance work.

Valuation of Billboard Structures

As with the appraisal of other property for local tax purposes, the three accepted approaches to value (income, sales comparison, and replacement cost less depreciation) should be considered when valuing billboard structures.

The sales comparison approach requires verifiable accurate sales information of individual billboards. Outdoor advertising structures are generally sold in bulk, and the transfers include ongoing concern and host agreements. These transfers typically are not recorded on filed deeds; therefore, it may be difficult to obtain information on the sale of billboards. When information becomes available, an allocation of the sales price for billboard structures may be necessary.

The income approach requires net operating income to be capitalized into a value for a specific property. The income realized from the sale of advertising space is business income that may be difficult to obtain and may include income components that should not be considered when determining property tax valuation in North Carolina. Additionally, if the income approach is used, economic rent must be applied. Therefore, careful consideration and accurate income analysis must be made or the income approach will not yield reliable results.

Due to the many difficulties inherent in the appraisal of billboards when applying the sales comparison and the income approach to value, our office recommends that, for assessment purposes in North Carolina, these structures should be treated as personal property and appraised using the cost approach. The cost approach provides an efficient methodology to uniformly value billboard structures. The replacement cost less depreciation avoids the complicated allocation process and other issues associated with the income and sales comparison approaches. The data contained in this manual is based

on information extracted from material costs, labor, and other integral components of billboard construction. The valuation of each sign will be determined by calculating the replacement cost new (RCN) and then deducting depreciation based on an effective age depreciation schedule. The effective age schedule is provided to assist appraisers in estimating loss in value due to physical depreciation, functional obsolescence, and economic obsolescence. The depreciation schedule is based on a 25-year life for wooden structures and a 50-year life for steel structures. It is recommended that the depreciation not be lowered more than 35 percent remaining good on wood structures and 35 percent remaining good on steel structures as long as the structure is continuing to produce a viable income stream. For the vast majority of billboards, no negative or positive adjustment is appropriate for physical condition. As long as a billboard structure can support a sign face, the physical condition most likely has little effect on the income stream, and therefore the physical condition may not be particularly important. Only the worst structures and perhaps the very best billboards will fall outside of the recommended schedules.

WORKS CITED

"Guidelines for the Assessment of Billboard Properties." State of California, Board of Equalization: 2002

International Association of Assessing Officers. "The Valuation of Outdoor Advertising Structures." Assessment Digest, Volume 13, Number 4, 1991

State of New Jersey, Department of the Treasury, Division of Taxation, Real Property Appraisal Manual of New Jersey Assessor's, "Assessment of Billboards."

Oregon Department of Revenue, Billboard Cost Factors (Off Premise Outdoor Advertising) Revised 2007

Wright, Jeffrey and Paul Wright. Billboard Appraisal: The Valuation of Off-Premise Advertising Signs. United State of America, 2001

This manual is a publication of the North Carolina Department of Revenue, Local Government Division, Property Tax Section, P.O. Box 871, Raleigh, N.C. 27602. Phone: 919-733-7711, Fax: 919-715-3107.

Billboard Categories and Definitions

For assessment purposes, billboards are grouped into 4 structural categories based on the building materials used and the underlying support system. The four categories include wood, steel frame, multi-mast steel, and monopole.

CLASS 1 WOOD STRUCTURE

This class of billboards is constructed with wood post or pole supports with dimensional lumber as the secondary support (A frame) with a wood or metal catwalk and a single display panel. Supports may be imbedded in the ground. There may be a foundation of concrete or gravel. Lighting, if present, is either fluorescent or mercury vapor.

CLASS 2 STEEL A-FRAME CONSTRUCTION

This class of billboards is constructed with angle iron or steel supports with metal framing, catwalk, and a single display panel. Supports may be imbedded in the ground. There may be a foundation of concrete or gravel. Lighting, if present, is either fluorescent or mercury vapor.

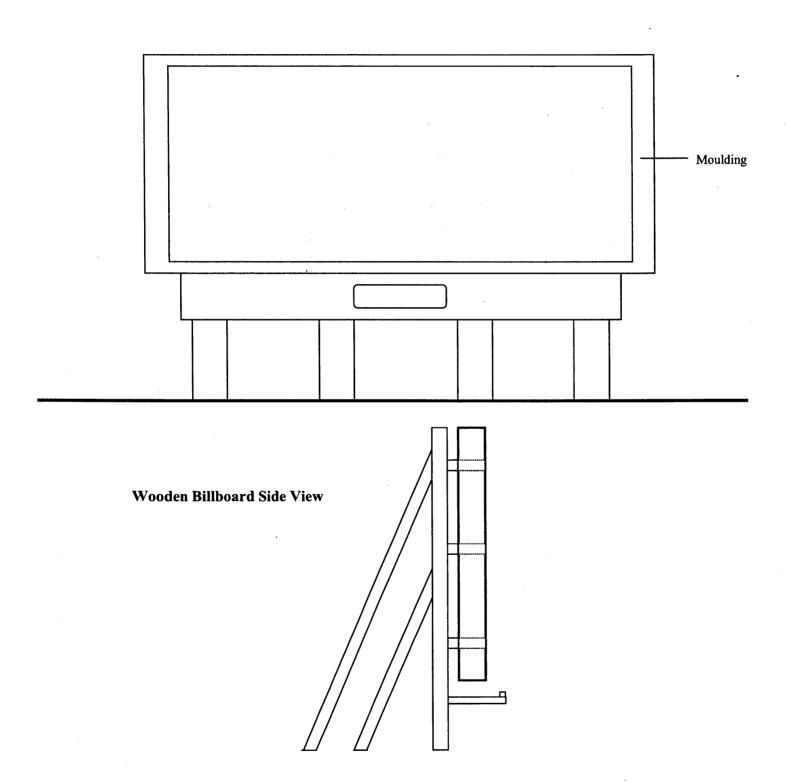
CLASS 3 MULTI-MAST STRUCTURE

This class of billboards is constructed with steel poles, I-beam or equivalent as primary support, with a catwalk, and a single display panel. Lighting is fluorescent or mercury vapor.

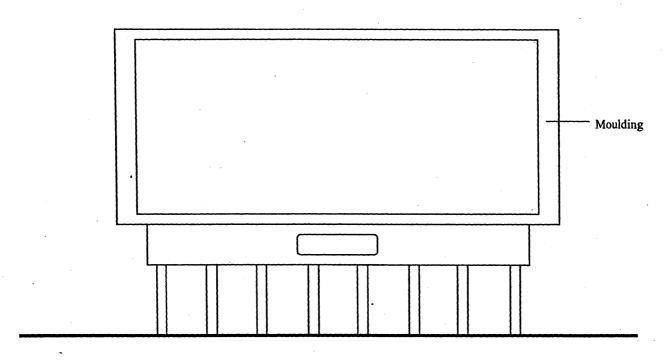
CLASS 4 MONOPOLE

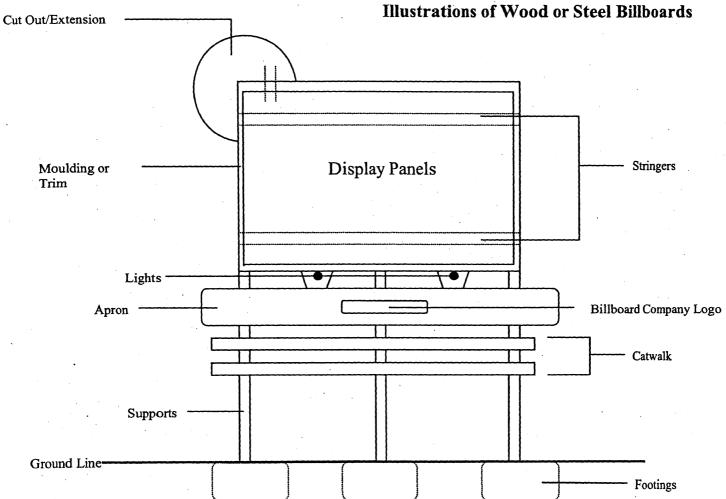
This class of billboards is constructed with tubular steel support (of various circumferences), tubular steel framing, metal catwalk and a single display panel. The foundation is concrete. Lighting is fluorescent or mercury vapor.

Illustrations of Wooden Billboards

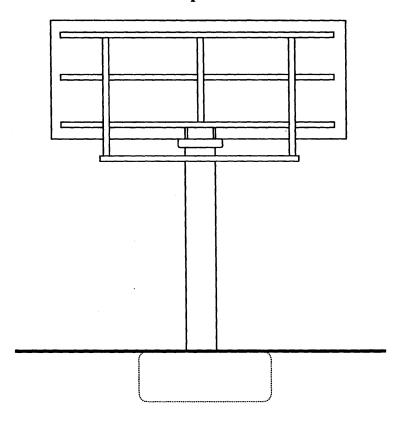


Illustrations of Steel Billboard





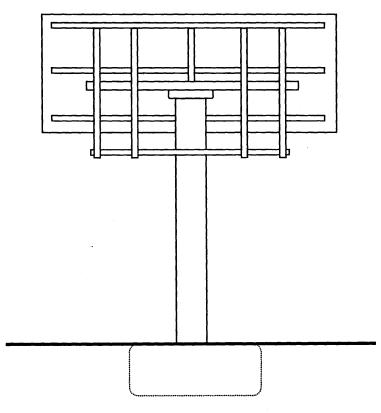
Illustrations of Monopole Billboard Construction



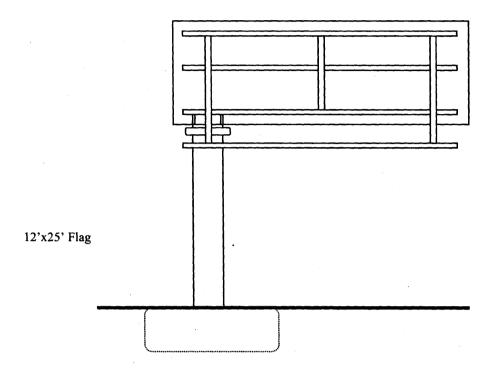
Illustrations of Monopole Billboard Construction Back View

Center Mount

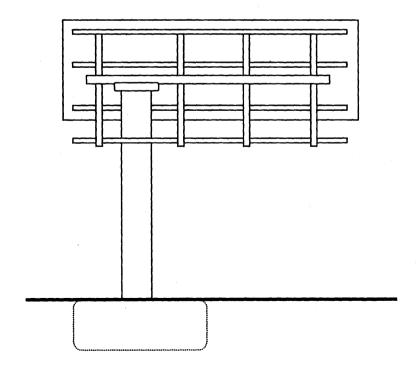
Center Mount



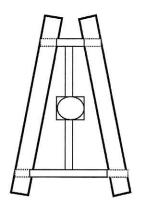
Illustrations of Monopole Billboard Construction

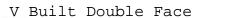


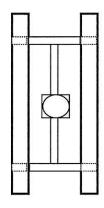
Illustrations of Monopole Billboard Construction Back View



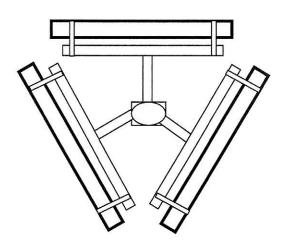
Illustrations of Monopole Billboard Construction Topview







Back-to-Back Double Face



12' x 25' Triangle / Tri-Built

CLASS 1-WOOD POLE A FRAME CONSTRUCTION

BASE SPECIFICATIONS

- 1. STRUCTURE Wood support poles or posts.
- 2. FOUNDATION Embedded in ground or equivilent.
- 3. PLATFORM OR CATWALK -Included in Base.
- 4. PANELS Included in Base.
- 5. APRON Included in Base.
- 6. LIGHTING Included in Base.
- 7. ADDITIONAL PANELS None.

TOTAL BASE COST PER STRUCTURE

1A- SINGLE FACE WOOD A FRAME

Siz	e	0-20'	HAGL	21-30	' HAGL	31-40	D' HAGL	41-5	5' HAGL	56-80' HAGL	80+' HAGL
300)'	\$	6,840	\$	7,600	\$	9,110	\$	9,930		_
378	3'	\$	8,010	\$	8,920	\$	10,730	\$	11,550		
480)' :	\$	9,470	\$	11,150	\$	14,490	\$	15,080		
672	2'	\$	12,810	\$	15,080	\$	19,650	\$	20,360		

1B- DOUBLE FACE WOOD A FRAME

Size	0-2	0' HAGL	21-	30' HAGL	31-	40' HAGL	41-	55' HAGL	56-80' HAGL	80+' HAGL
300'	\$	8,920	\$	9,930	\$	11,940	\$	12,860		
378'	\$	10,380	\$	11,550	\$	13,880	\$	14,980		
480'	\$	12,760	\$	14,980	\$	19,440	\$	20,260		
672'	\$	17,320	\$	20,360	\$	26,430	\$	27,450		

1C-V BUILT AND SIDE BY SIDE WOOD A FRAME

Size	0-2	0' HAGL	21-3	30' HAGL	31-	40' HAGL	41-	55' HAGL	56-80' HAGL	80+' HAGL
300'	\$	13,670	\$	15,190	\$	18,240	\$	19,750		
378'	\$	16,050	\$	17,820	\$	21,370	\$	23,190		
480'	\$	18,950	\$	22,280	\$	28,970	\$	30,080		
672'	\$	25,690	\$	30,180	\$	39,200	\$	40,720		

CONSTRUCTION ADJUSTMENTS

CLASS 2- STEEL A FRAME CONSTRUCTION

BASE SPECIFICATIONS

- 1. STRUCTURE Steel pole, angle iron, I beam or equivalent as primary support.
- 2. FOUNDATION Concrete gravel or equivalent.
- 3. PLATFORM OR CATWALK -Included in Base.
- 4. PANELS Included in Base.
- 5. APRON Included in Base.
- 6. LIGHTING Included in Base.
- 7. ADDITIONAL PANELS None.

TOTAL BASE COST PER STRUCTURE

2A-SINGLE FACE A FRAME STEEL

Size	0-20	0' HAGL	21-3	30' HAGL	31-4	40' HAGL	41-55' HAGL	56-80' HAGL	80+' HAGL	
300'	\$	17,600	\$	19,560	\$	23,290				
378'	\$	18,400	\$	21,650	\$	27,750				

2B- DOUBLE FACE A FRAME STEEL

Size	0-2	0' HAGL	21-3	30' HAGL	31-4	40' HAGL	41-55' HAGL	56-80' HAGL	80+' HAGL
300'	\$	23,740	\$	26,380	\$	31,410			
378'	\$	25,860	\$	30,420	\$	38,990			

2C-V BUILT A FRAME STEEL

Size	0-2	0' HAGL	21-	30' HAGL	31-	40' HAGL	41-55' HAGL	56-80' HAGL	80+' HAGL
300'	\$	35,140	\$	39,050	\$	46,500			
378'	\$	36,790	\$	43,300	\$	55,500			

CONSTRUCTION ADJUSTMENTS

CLASS 3- MULTI MAST STEEL

BASE SPECIFICATIONS

- 1. STRUCTURE Steel pole, angle iron, I beam or equivalent as primary support.
- 2. FOUNDATION Concrete gravel or equivalent.
- 3. PLATFORM OR CATWALK -Included in Base.
- 4. PANELS Included in Base.
- 5. APRON Included in Base.
- 6. LIGHTING Included in Base.
- 7. ADDITIONAL PANELS None.

TOTAL BASE COST PER STRUCTURE

3A- SINGLE FACE MULTI MAST STEEL

Size	0-2	0' HAGL	21-3	30' HAGL	31-4	40' HAGL	41-55' HAGL	56-80' HAGL	80+' HAGL
300'	\$	20,960	\$	23,290	\$	27,730			
378'	\$	24,970	\$	27,750	\$	33,040			
480'	\$	28,990	\$	32,200	\$	38,350			
672'	\$	34,450	\$	38,290	\$	45,580			

3B- DOUBLE FACE MULTI MAST STEEL

Size	0-2	0' HAGL	21-30' HAGL		31-40' HAGL		41-55' HAGL		56-80' HAGL	80+' HAGL
300'	\$	28,330	\$	31,480	\$	37,480	\$	44,620		
378'	\$	34,070	\$	37,860	\$	45,070	\$	53,650		
480'	\$	38,600	\$	42,880	\$	51,050	\$	60,770		
672'	\$	45,330	\$	50,370	\$	59,960	\$	71,390		

3C- V BUILT MULTI MAST STEEL

Size	0-	-20' HAGL	21-	30' HAGL	31-	40' HAGL	41-	55' HAGL	56-80' HAGL	80+' HAGL
300'	\$	34,070	\$	37,860	\$	45,070	\$	53,650		
378'	\$	41,970	\$	46,630	\$	55,500	\$	66,070		
480'	\$	47,630	\$	52,920	\$	63,000	\$	75,010		
672'	\$	56,670	\$	62,950	\$	74,960	\$	89,220		

CONSTRUCTION ADJUSTMENTS

CLASS 4- STEEL MONOPOLE CONSTRUCTION

BASE SPECIFICATIONS

- 1. STRUCTURE Tubular Steel Supports.
- 2. FOUNDATION Poured concrete.
- 3. PLATFORM OR CATWALK -Included in Base.
- 4. PANELS Included in Base.
- 5. APRON Included in Base.
- 6. LIGHTING Included in Base.
- 7. ADDITIONAL PANELS None.

TOTAL BASE COST PER STRUCTURE

4A-SINGLE POLE SINGLE FACE CENTER MOUNTED MONOPOLE

Size	0-2	0' HAGL	21-30' HAGL		31-40' HAGL		41-55' HAGL		56-80' HAGL		80+' HAGL	
300'	\$	22,840	\$	25,210	\$	29,990	\$	34,740	\$	44,260		
378'	\$	23,950	\$	27,940	\$	35,960	\$	43,960	\$	59,960		
480'	\$	35,000	\$	38,600	\$	45,780	\$	52,970	\$	67,450		
672'	\$	46,650	\$	50,340	\$	57,740	\$	65,130	\$	80,010	\$	93,180
960'	\$	55,860	\$	59,560	\$	66,950	\$	74,340	\$	89,230	\$	109,590
1000'	\$	61,730	\$	65,430	\$	72,820	\$	80,210	\$	95,100	\$	115,460

4B- SINGLE POLE SINGLE FACE PARTIAL FLAG MONOPOLE

Size	0-2	0' HAGL	21-30' HAGL		31-40' HAGL		41-55' HAGL		56-80' HAGL		80+' HAGL	
300'	\$	23,750	\$	26,240	\$	31,190	\$	36,160	\$	45,980		
378'	\$	25,010	\$	29,180	\$	37,480	\$	45,780	\$	62,400		
480'	\$	36,370	\$	40,120	\$	47,610	\$	55,100	\$	70,180		
672'	\$	48,260	\$	52,170	\$	59,960	\$	67,760	\$	83,260	\$	96,830
960'	\$	57,890	\$	61,780	\$	69,590	\$	77,380	\$	92,880	\$	114,040
1000'	\$	63,970	\$	67,860	\$	75,650	\$	83,460	\$	98,860	\$	120,130

4C- SINGLE POLE SINGLE FACE FULL FLAG MONOPOLE

Size		25	5' HAGL	40)' HAGL	50	O' HAGL	7	0' HAGL	10	00' HAGL
300'	\$ 35,620	\$	37,360	\$	43,550						
378'	\$ 37,530	\$	41,530	\$	49,530	\$	57,530	\$	73,530		
480'	\$ 51,200	\$	54,390	\$	60,770	\$	67,150	\$	80,110		
672'	\$ 55,200	\$	58,960	\$	66,440	\$	73,940	\$	88,830	\$	102,810
960'	\$ 64,570	\$	68,270	\$	75,650	\$	83,050	\$	97,950	\$	119,320
1000'	\$ 71,660	\$	75,260	\$	82,450	\$	89,650	\$	103,820	\$	126,210

CONSTRUCTION ADJUSTMENTS

CLASS 4- STEEL MONOPOLE CONSTRUCTION (CONTINUED)

BASE SPECIFICATIONS

- 1. STRUCTURE Tubular Steel Supports.
- 2. FOUNDATION Poured concrete.
- 3. PLATFORM OR CATWALK -Included in Base.
- 4. PANELS Included in Base.
- 5. APRON Included in Base.
- 6. LIGHTING Included in Base.
- 7. ADDITIONAL PANELS None.

TOTAL	RASE	COST	PFR	STRI	ICTURE

4D-	SINGLE DO	I E DOLIBI E	& V EACE CENTED	MOUNTED MONOPOLE

Size	0	-20' HAGL	21-	30' HAGL	31-	40' HAGL	41-	55' HAGL	56-	80' HAGL	80)+' HAGL
300'	\$	33,410	\$	35,270	\$	38,990						
378'	\$	36,370	\$	38,390	\$	42,430	\$	46,500	\$	54,700		
480'	\$	42,240	\$	45,890	\$	53,190	\$	60,470	\$	74,960		
672'	\$	50,690	\$	54,600	\$	62,400	\$	70,180	\$	85,880	\$	103,310
960'	\$	59,200	\$	63,410	\$	71,810	\$	80,210	\$	97,040	\$	119,320
1000	' \$	64,980	\$	69,180	\$	77,580	\$	85,990	\$	102,810	\$	125,190

4E- SINGLE POLE DOUBLE & V FACE PARTIAL FLAG MONOPOLE

	Size	0-2	0' HAGL	21-	30' HAGL	31-	40' HAGL	41-	55' HAGL	56-	80' HAGL	80)+' HAGL
-	300'	\$	34,660	\$	36,610	\$	40,510						
	378'	\$	37,780	\$	39,900	\$	44,160	\$	48,410	\$	56,920		
	480'	\$	43,900	\$	47,710	\$	55,300	\$	62,890	\$	77,990		
	672'	\$	52,510	\$	56,630	\$	64,830	\$	73,020	\$	89,330	\$	123,460
	960'	\$	61,580	\$	65,940	\$	74,640	\$	83,360	\$	100,880	\$	142,710
	1000'	\$	67,660	\$	72,010	\$	80,730	\$	89,420	\$	106,960	\$	149,600

4F- SINGLE POLE DOUBLE & V FACE FULL FLAG MONOPOLE

_	Size	0-2	0' HAGL	21-	30' HAGL	31-	40' HAGL	41-	55' HAGL	56-	80' HAGL	80)+' HAGL
	300'												
	378'	\$	51,100	\$	53,080	\$	57,020	\$	60,970	\$	68,970		
	480'	\$	51,450	\$	55,810	\$	64,520	\$	73,230	\$	90,760		
	672'	\$	56,070	\$	60,770	\$	70,180	\$	79,620	\$	98,550	\$	112,940
	960'	\$	69,090	\$	73,230	\$	81,530	\$	89,850	\$	106,750	\$	131,070
	1000'	\$	74,240	\$	78,600	\$	87,300	\$	96,010	\$	113,540	\$	137,850

CONSTRUCTION ADJUSTMENTS

CLASS 4- STEEL MONOPOLE CONSTRUCTION (CONTINUED)

BASE SPECIFICATIONS

- 1. STRUCTURE Tubular Steel Supports.
- 2. FOUNDATION Poured concrete.
- 3. PLATFORM OR CATWALK -Included in Base.
- 4. PANELS Included in Base.
- 5. APRON Included in Base.
- 6. LIGHTING Included in Base.
- 7. ADDITIONAL PANELS None.

TOTAL BASE COST PER STRUCTURE

4G-TRI-SIDED CENTER MOUNTED

Size	25' HAGL	4	0' HAGL	50' HAGL	70	' HAGL	10	0' HAGL
300'								,
378'								
480'								
672'		\$	106,750		\$	137,850	\$	194,980
960'								
1000'								

4H-TRI-SIDED STACKED CENTER MOUNTED

Size	25' HAGL	40	' HAGL	50' HAGL	70' HAGL	100' HAGL
300'						
378'						
480'						
672'		\$	99,770			
960'						
1000'						

CONSTRUCTION ADJUSTMENTS

Billboard Valuation Worksheet

Total Base Cost of Structure	
Construction Adjustments	
Stacked Displays—Add 25%	+
No Illumination—Deduct 5%	
Replacement Cost New (RCN)	=
Less Depreciation (100% - Percent Good from Depreciation Schedule)	
Less Additional Adjustments (if needed)	
Physical Depreciation	
Functional Obsolescence	
Economic Obsolescence	
BILLBOARD VALUE	=

Special Information

Stacked Displays – Up to two display panels are included in the base cost per structure as indicated in the tables. For billboard structures with more than 2 display panels, where the panels are stacked one on top of the other, add 25% of the indicated value back into that value to account for the additional construction costs.

Side-by-Side Displays – Where the billboard structure configuration is indicated to be horizontally side-by-side and of steel construction, appraise this constructed arrangement as one billboard structure. Add the square footage of the faces together to determine the size of the structure.

Electronic/Digital, Tri-Fold, and Tri-Vision Sign Appraisal Methodology

County appraisers should utilize a three-part process when appraising Electronic/Digital, Tri-Fold, and Tri-Vision billboard sign structures.

- 1. Take the descriptive information about the sign from the I-1 listing form schedule and then determine the base cost using the cost tables in this manual. Then apply the percent good factor from the depreciation schedule on page 31 to the base cost to arrive at the value of the sign structure itself.
- 2. Take the cost of the display face equipment from the I-1 listing form schedule and apply the I-8 depreciation schedule (found on page 30) percent good factor to that cost figure. This action provides the value of the sign face equipment.
- 3. Add together the sign structure value and the sign face equipment value to obtain the grand total value of the billboard sign.

See Example #3 given on page 20 which utilizes the above methodology for valuing these types of billboard signs.

Examples of How to Appraise a Billboard Structure

Refer to sample schedule I-1 on page 22 for data needed for the understanding of the examples which follow:

Example #1

Using Page 11 in the manual, the description shows a **1-C** Side-By-Side Wood "A" Frame Structure at a 25' HAGL with the largest panel face at 300 square feet. The structure has 4 panel faces and is in a side-by-side configuration. The panel faces are not illuminated (lighted) and the structure was originally built in 2005.

The base cost using the data provided indicates an amount of \$15,190. Because there are 2 additional panel faces, the appraiser must add 25% to the base cost. So, \$15,190 + \$3,798 (25% of \$15,190 = \$3,798 rounded) = \$18,988. Because the structure is not illuminated, the appraiser must subtract 5% from the total cost of \$18,988. So, \$18,988 - \$950 (5% of \$18,988 = \$950 rounded) = \$18,038. The year of original construction was 2005, so the sign is 8 years old for the 2013 listing of this asset. From the depreciation table on page 31 of the manual, a wood constructed billboard structure that is 8 years old, has a 68% good factor of value remaining, or 32% depreciation applied to the adjusted base cost. So, the appraiser applies 32% depreciation to \$18,038 (32% of \$18,038 = \$5,772) by subtracting \$5,772 for a final appraised value of \$12,266.

Example #2

Using page 13 in the manual, the description shows a **3-B** Double Face Multi Mast Steel Structure at a 40' HAGL with the largest panel face at 378 square feet. The structure has 4 panel faces and is in a stacked configuration. The panel faces are illuminated (lighted) and the structure was originally built in 2008.

The base cost for the data provided indicates an amount of \$45,070. Because there are 2 additional faces and the structure is in a stacked configuration, the appraiser must add 25% to the base cost. So, \$45,070 + \$11,268 (25% of \$45,070 = \$11,268) = \$56,338. The cost for illumination (lighting) has already been included in the base cost so no additional reduction in cost is necessary. The year of original construction was 2008, so the sign is 5 years old for the 2013 listing of this asset. From the depreciation table on page 31 of the manual, a steel constructed billboard structure that is 5 years old, has a 90% good factor of value remaining, or 10% depreciation applied to the adjusted base cost. So, the appraiser applies 10% depreciation to \$56,338 (8% of \$56,338 = \$5,634) by subtracting \$5,634 for a final appraised value of \$50,704.

Example #3

This is an example of how to appraise a billboard structure that has either a digital sign face or a tri-vision/tri-fold sign face:

Using page 14 in the manual, the description shows a **4-A** Single Pole Single Face Center Mounted Monopole Structure at a 40' HAGL with the panel face at 378 square feet. The panel face has a cost of \$150,000 due to being a digital or tri-vision constructed component and the panel face is illuminated (lighted).

The base cost for the data provided indicates an amount of \$35,960. The cost for illumination (lighting) has already been included in the base cost so no additional reduction in cost is necessary. The year of original construction was 2009, so the sign is 4 years old for the 2013 listing of this asset. From the depreciation table on page 31 of the manual, a steel constructed billboard structure that is 4 years old, has a 92% good factor of value remaining, or 8% depreciation applied to the adjusted base cost. So, the appraiser applies 8% depreciation to \$35,960 (8% of

\$35,960 = \$2,877) by subtracting \$2,877 for an adjusted value attributable to the structure of \$38,837.

Next, the \$150,000 cost reported by the sign owner is depreciated using the I-8 Schedule from the 2013 North Carolina Department of Revenue Cost Index & Depreciation Schedules. This depreciation schedule is listed on page 30 in this guide book and on page 21 of the 2013 Cost Index & Depreciation Schedules document and it has a 50% good factor of value remaining in the fourth year. Therefore, 50% depreciation is applied to the sign face cost reported by the owner. So, the appraiser applies 50% depreciation to \$150,000 (50% of \$150,000 = \$75,000) by subtracting \$75,000 for an adjusted value attributable to the sign face of \$75,000.

The last step is to combine the adjusted value of the sign structure with the adjusted value of the sign face. So, by adding the structure value of \$38,837 to the sign face value of \$75,000 gives a final appraised value of \$113,837.

Year _County_ BILLBOARDS - OUTDOOR ADVERTISING STRUCTURES Business Name_ SCHEDULE I-1

County Identification Number																	
Original Display Face Equipment Cost for Electronic/Digital It or Tri-Vision		150,000															
Illuminated? (Y or N)	z>	- >-															
Side-By-Side Display? (Y or N)	> Z	z															
Stacked Display? (Y or N)	z >	·z															
Display Face Sq. Ft.	300	378															
HAGL Feet	25	40															
Class and Type	1C 3B	44 4															
Build Date	2005	2009															
City/District/None	Holly Springs	Knightdale															
Location	US 701 Bypass, 300' N/O Hwy 130 1302 S. Madison St.	SR															
DOT Permit Number	078-368	078-520															
Panel Numbers	306, 307, 308, 309 510, 511, 512, 513	4402				1											

EXAMPLE #1 #2 #3

Billboard Structures Definitions

Additional Panels: For purposes of appraisal in the Billboard Structures Valuation Guide, up to two sign panels are included in the base cost per structure as indicated in the tables. More than two sign panels (additional panels) on one structure would require a positive adjustment in the valuation of the total structure.

Apron: Decorative trim at the bottom of the billboard sign where a billboard company logo is typically displayed.

Back-To-Back: A billboard structure configuration where two display panel faces are parallel to one another such that the backs of the advertising (back view) face each other. The advertising on each panel of the billboard structure faces in opposite directions.

Base Cost Per Structure: All of the component costs related to the construction of the billboard structure itself such as material costs, labor, permit fees, freight costs, engineering costs, and installation costs. This is not a conclusive list, but it is provided to indicate that all costs whether direct or indirect are included in the base cost amount unless specifically noted.

Base Index Year: For purposes of appraisal in the Billboard Structures Valuation Guide, the year 2009 has been established as the base index year from which all increases or decreases to the construction costs of erecting a billboard is determined.

Billboard: A large panel or flat surface that is intended for viewing an advertisement or notice from extended distances and is typically constructed of wooden posts or steel beams.

Catwalk: The platform located underneath the sign face, either in front or in back of the billboard sign, used as support for the maintenance crew.

Center Mount: A steel monopole structure in which the supporting column is affixed to the center of the display panel.

Cost Conversion Factor: A factor that represents the percentage price increase or decrease of a cost amount over a previous 12-month period after establishing a base index year.

Cut Outs: The portions of the panel display which are attached to or cut out from the face in order to emphasize a certain figure and draw the attention of the sign reader.

Depreciation Schedule: A valuation table that calculates the product of a trending factor and a straight-line depreciation factor to arrive at the replacement cost new less depreciation. The percentage amounts are also known as the percent good factors.

Digital Display: Light emitting diode panel faces that are internally illuminated matrix displays constructed with tiny silicon chips that are capable of producing light in a variety of colors.

Display Face (Panel): The flat area normally rectangular in shape where the advertisement is displayed.

Double Face: A billboard structure that has two display panels, also known as back-to-back configuration, which are parallel to each other and facing in opposite directions.

Economic Obsolescence: A loss in remaining value due to reasons external to the property.

Extension: A part of the advertisement display that extends beyond the typical rectangular face in order to create better visual impact.

Flag Mount: A steel monopole structure in which the supporting column is affixed to the left or the right of the center of the display panel.

Footings: The concrete pad sunk into the ground which is used to solidify the structure keeping it in an upright position.

Foundation: The material used at the base of a billboard structure to keep the structure in an upright position. The foundation could be the natural soil composition, poured in gravel, or poured in concrete.

Functional Obsolescence: A reduction in functional capacity or efficiency that impacts the value of the property which is caused by factors inherent in the property itself.

Height Above Ground Level (HAGL): The distance in feet from the ground level to the lowest edge of the bottom molding of the billboard display face (panel).

Illumination: Light fixtures attached to a sign so that the message is visible in hours of darkness.

Leased Billboard Site: The location where a billboard structure is erected which is typically owned by an unrelated third party who receives rental income through a contract with the billboard owner.

Lighting: Fixtures attached to the billboard structure that provide illumination during hours of darkness.

Molding: Decorative frame surrounding the printed message on the display face.

Multi-Mast Steel: A billboard structure that is constructed with several steel poles or I-beam steel supports.

Panel (Display Face): The flat area normally rectangular in shape where the advertisement is displayed.

Physical Depreciation: The loss in value due to physical wear and tear.

Replacement Cost New (RCN): The cost to replace the utility of a property with new construction using the best available materials and construction methodology.

Side-By-Side: A type of billboard configuration where two faces are arranged together in a horizontal line, one beside the other, with both display panels facing in the same direction.

Single Face: A billboard structure that has one display panel facing in one direction.

Stacked Display: A billboard structure in which multiple display panels are set above one another in a vertical configuration.

Steel A-Frame: A billboard structure that is constructed with angle iron or steel supports with metal framing and a single display panel. The supports are imbedded in the ground at an angle that resembles the letter "A".

Steel Monopole: A billboard structure that is constructed with a single tubular steel support imbedded in a concrete footing pad.

Stringers: Wooden or steel braces attached to the back of a billboard panel that function to support the display face. Also known as cross-members.

Triangle or Tri-Built: A billboard structure having three display panels arranged in the shape of a triangle with each panel facing in a different direction.

Tri-Vision or Tri-Fold: A type of billboard structure where the panel display face is made with triangular louvered narrow vertical panels that periodically rotate to display three different advertising messages in a predetermined sequence.

Uprights (Supports): Vertical posts, pipes or beams, mounted into the ground that keep a billboard structure in an erect position.

V-Built: A billboard structure having two or more display panels that are not parallel to each other, facing in opposite directions where the configuration resembles the letter "V".

Wood Pole A-Frame: A billboard structure that is constructed with wooden post supports and a single display panel. The supports are imbedded in the ground at an angle that resembles the letter "A".

County BILLBOARDS - OUTDOOR ADVERTISING STRUCTURES _Account_ Business Name_ SCHEDULE 1-1

	County	Number																								
	Original Display Face Equipment Cost for Electronic/Digital	or Tri-Vision																								
	uminated?	(Y or N)																								
	Side-By-Side Display?	(Y or N)																								
	Stacked Display?	(Y or N)																								
	Display Face Sq.	Ť.																								
	HAGL	Feet																								
	Class	Туре																								
	Build	Date																								
		City/District/None																								
		Location																								
	DOT	Number																								
		Panel Numbers																								
ᆫ			1	ш	_1			_	_	_	 _	_	ш	ш	ш	_	 ш	ш		_	ш	ш		ш	ш	 _

Billboards and Outdoor Advertising Structures Instructional Page

Follow these instructions when filing information related to Schedule I - 1:

- (1) Complete the top section of the Schedule I-1 form by providing your company name, the county account number, the name of the county where the asset is located and the year of listing. See area "1" on diagram below.
- 2 Provide your company's billboard panel identification number. If there are multiple panels/faces on one structure, indicate all the panel numbers that are associated with that one structure. See area "2" on diagram below.
- (3) Fill in the NC Department of Transportation Permit Number assigned to this specific billboard if applicable. Refer to DOT form OA-1, "Application for Outdoor Advertising Permit" for permit number. Write "N/A" in column if DOT permitting is not required. See area "3" on diagram below.
- (4) Give a brief description of the sign location by using street names and mileage distances from nearby intersections. Please record the county parcel identification number (PIN) for this site if available. See area "4" in diagram below.
- (5) Indicate what jurisdiction the billboard sign is located in. Record city name, fire or special district name, or "none" if the billboard sign is in the county jurisdiction only. See area "5" in diagram below.
- Provide the year the billboard sign was originally constructed and completed. For situations where a digital face is added to an established billboard structure, populate the cell with the original year of construction first, and then show the year the digital face was added. See area "6" in diagram below.
- From the NC Department of Revenue's "Billboard Structures Valuation Guide", show the Class and Type of Billboard construction indicated in the description pages. See area "7" in diagram below.
- (8) Indicate the HAGL in feet (HAGL is the distance from the ground level to the bottom edge of the billboard face). HAGL is the acronym for "Height Above Ground Level". See area "8" in diagram below.
- (9) Calculate the total square footage of the display panel face and record the data. For structures with more than one (1) panel face, populate the cell with the square footage amount of the largest panel face on the structure. Do not add all the panel face square footages together. Just show the square footage amount of the largest panel face on the structure. See area "9" in diagram below.

- 10 Indicate whether the billboard faces are stacked one on top of the other in a vertical configuration. Record a "Y" for Yes or an "N" for No. See area "10" in diagram below.
- 11 Indicate whether the billboard faces are side by side in a horizontal configuration. Record a "Y" for Yes or an "N" for No. See area "11" in diagram below.
- (12) Indicate whether the billboard sign is illuminated (lighted) or not. Record a "Y" for Yes or an "N" for No. See area "12" in diagram below.
 - Provide all costs related to the construction of the Digital billboard face. Include the cost of any partial Digital sign face superimposed over a typical billboard display. Also, list all costs related to the construction of any Tri-Vision or Tri-Fold billboard face. If the guide is followed, the county appraiser will value these sign faces on an I-8 depreciation schedule. Then the county appraiser will use the additional information in columns "2" through "12" to appraise the billboard structure itself minus the billboard face. The calculated value of the face will be added to the calculated value of the structure for a total valuation for digital and tri-vision/tri-fold billboard signs. Area "13" on the diagram below is the place for listing the cost of the face of the Digital and Tri-Vision/Tri-Fold signs.
- The last column is reserved for county use to assign a county identification number for internal tracking purposes. See area "14" in diagram below.

The "Billboard Structures Valuation Guide" can be viewed by going to: www.dor.state.nc.us

Click on "Information for Local Government".

Click on the word, "Publications" under the heading "Property Tax Section". Scroll down the page to "Billboard Structures Valuation Guide" under the heading, "Valuation and Technical Manuals".

A printable blank copy of the "Billboard Listing Form" (Schedule I-1) may be retrieved by clicking on the word, "Forms" under the heading, "Property Tax Section". Scroll down to the bottom of this page and click on the words, "Listing Forms" under the heading "Other Forms".

Note: Report any "Construction In Progress" expenditures on Page 1 under the Group 2 section of the Business Personal Property Listing Form .

Business Name		(1)		A	ccount_				Coun	ty	Year	
SCHEDULE I-1			ВІІ	LLBOARDS - (оитрос	R ADVE	RTISING S	TRUCTURE	s		13	
2	3	4	5	6	7	8	9	10	11)	12	Original Display Face Equipment	14)
	DOT				Class		Display	Stacked	Side-By-Side		Cost for	County
	Permit			Build	and	HAGL	Face	Display?	Display?	Illuminated?	Electronic/Digital	Identification
Panel Numbers	Number	Location	City/District/None	Date	Туре	Feet	Sq. Ft.	(Y or N)	(Y or N)	(Y or N)	or Tri-Vision	Number

2013 Cost Index and Depreciation Schedules

o me STA	Egy	State o	f Nor	th C	arolina						Pag	e 21			
		Department of Revenue									Effe	ctive	1/1/201	3	
a a															
Ca. Graw	MX N X	Property	/ Tax												
				S					on Table)					
					Histor										
						ent (Good	Fac	tors				_		
		_		Sch	edule H						Sch	edule	 		
Year		Trend			Life				Trend		_	Life			
Acq'd	Age	Factor	4	5		10	20		Factor	5	8			10	12
2012	1	1.00	75	80		90	95		1.00	80	87			90	92
2011	2	1.01	51	61		81	91		0.99	59	74			79	82
2010	3	1.04	26	42		73	88		0.99	40	62			69	74
2009	4	1.05	25	25		63	84		0.99	25	50			59	66
2008	5	1.06				53	80		0.97		36			49	56
2007	6	1.10				44	77		0.96		25			38	48
2006	7	1.11				33	72		0.95					29	40
2005	8	1.15				25	69		0.95					25	31
2004	9	1.17					64		0.95						25
2003	10	1.19					60		0.93						
2002	11	1.19					54		0.94						
2001	12	1.19					48		0.94						
2000	13	1.19					42		0.95						
1999	14	1.19					36		0.96						
1998	15	1.19					30		0.97						
1997	16	1.22					25		0.99						
1996	17	1.24							1.01						
1995	18	1.26							1.02						
									<u> </u>						
			Do not apply the trend factors to the percent good factors. The percent good factors already have the trend factors incorporated.												
												tors i	ncorpor	ated.	
			This	is tru	ue for al	II sch	edul	es in	this ma	nual.					

BILLBOARD DEPRECIATION SCHEDULE

EFFECTIVE AGE	25 YEAR LIFE	50 YEAR LIFE
(in years)	(wood)	(steel)
1	96%	98%
2	92%	96%
3	88%	94%
4	84%	92%
5	80%	90%
6	76%	88%
7	72%	86%
8	68%	84%
9	64%	82%
10	60%	80%
11	56%	78%
12	52%	76%
13	48%	74%
14	44%	72%
15	40%	70%
16	36%	68%
17	35%	66%
18	35%	64%
19	35%	62%
20	35%	60%
21	35%	58%
22	35%	56%
23	35%	54%
24	35%	52%
25	35%	50%
26	33 /6	48%
27		46%
28		44%
29		42%
30		40%
31		38%
32		36%
33		35%
34		35%
35		35%
36		35%
37		35%
38		35%
39		35%
40		35%
41		35%
42		35%
43		35%
44		35%
45		35%
46		35%
47		35%
48		35%
49 50		35% 35%