#### **Ready Mixed Concrete Truck Valuation**

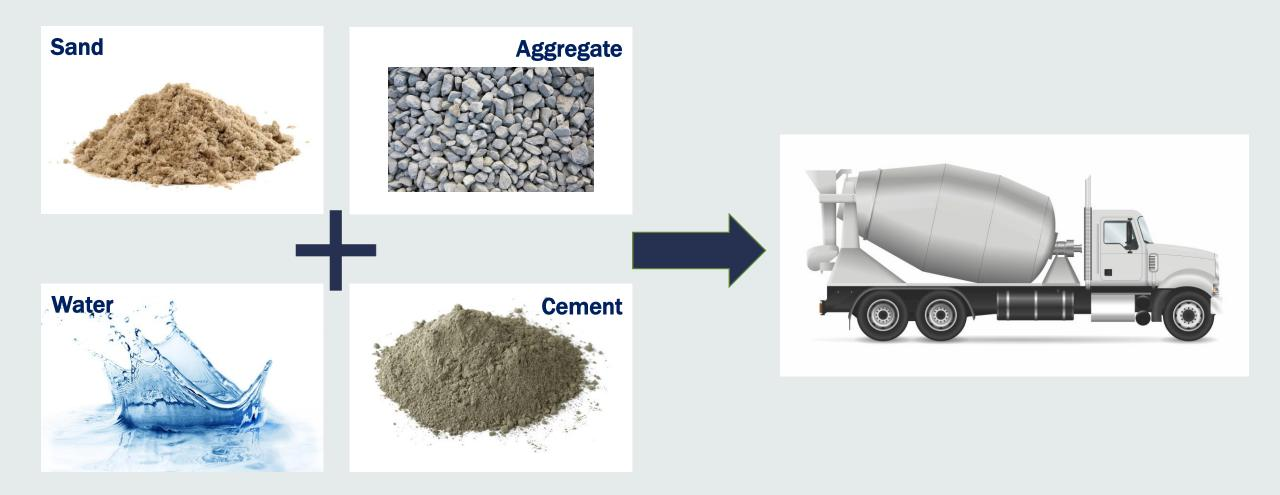
#### Hours Vs. Miles






Presented by
Caroline Sutton, Executive Director
Carolinas Ready Mixed Concrete Association

### **What is Concrete Anyway**



#### **Concrete In Action**













## **Concrete Strong**













## **Concrete Testing**





## **Trucks Play A Role**


ltem	High	Low	Median
Number of Trucks	1,048	11	137
Age, Years	18.0	3.0	9.3
Average Drum Life/years	12.0	3.5	8.0
Average Drum Life/cu. yds.	80,000	17,105	38,000

#### **Hours VS. Miles**

ltem	High	Low	Median
Annual Miles/Truck	43,500	2,055	15,348
Annual Engine Hours	12,886	597	1727
Average Load Size, cu. yd.	10.00	6.7	8.03
Concrete delivered per truck annually, cu. yds.	8,324	2,209	4,844



VS







# Carolinas Ready Mixed Concrete Association www.CRMCA.com

Caroline Sutton - 828-329-1671 Rickie Grooms - 336-603-8029