

DATA ANALYTICS WITH KNIME

WHO WE ARE

Tax Management Associates is a professional services firm that has served the interests of state and local government since 1979.

QUALIFICATIONS & EXPERIENCE

- 38 years of providing professional services to state and local taxing officials
- TMA works exclusively with government partners
- TMA is composed of 150+ employees in five main offices across the United States
- Our main focus is on revenue enhancement services for state and local jurisdictions and property tax compliance efforts

KNIME POWERED CUSTOM ANALYTICS

TMA is a proud KNIME Trusted Consulting Partner.



Visit: www.knime.org/knime-trusted-partners

- Successful analytics solutions:
 - Fraud Detection (Michigan Department of Treasury)
 - Entity Discovery (multiple counties)
 - Data Aggregation (Louisiana State Tax Commission)



KNIME POWERED CUSTOM ANALYTICS

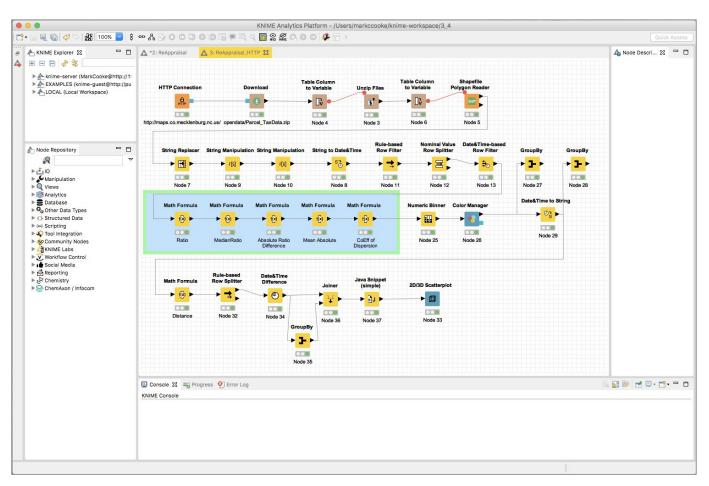
- KNIME is an open source data toolkit
- Active development community and core team
- GUI based with scripting integration
 - Easy adoption, integration, and training
- Data ingestion, transformation, analytics, and reporting



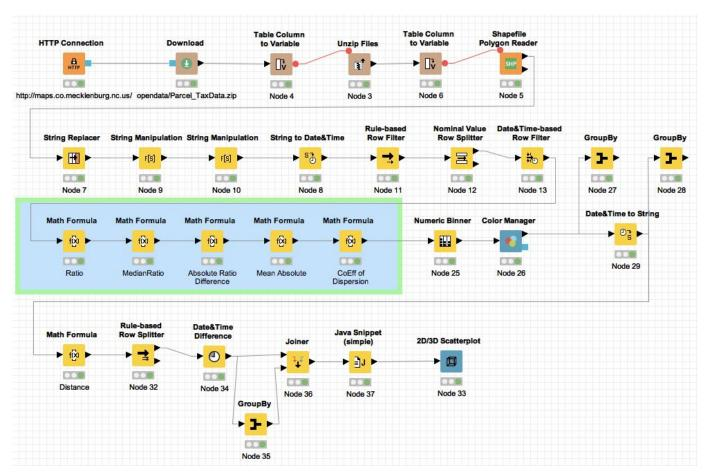
FEATURES & TERMINOLOGY



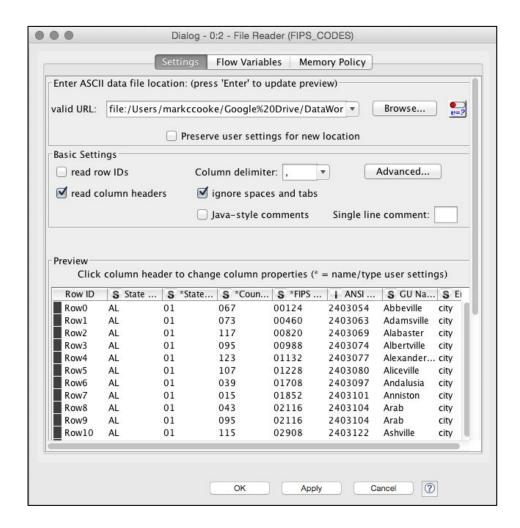
KNIME WORKBENCH

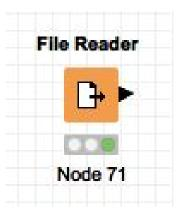


KNIME WORKFLOW



KNIME NODES





DATA TYPES & SOURCES

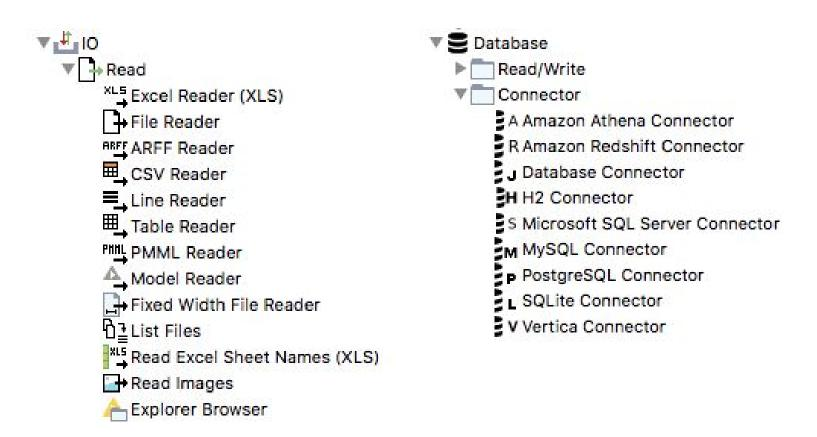


DATA AGNOSTIC

- Flat Files
- XIs/x Reader
- Fixed Width
- Text Files
- Image Files
- XML

- Shapefiles
- HTTP Requests
- RSS Feeds
- Custom API's/Curl
- Standard API's
- JSON

KNIME DATA NODES

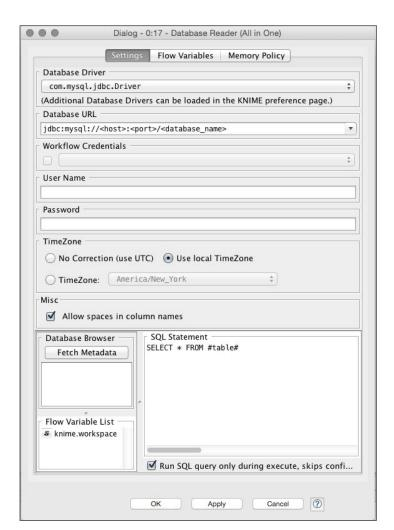


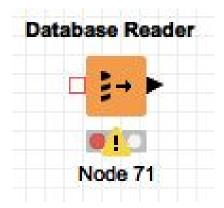
DATABASE AGNOSTIC

- Microsoft SQL
- MySQL
- Postgres
- SQLite

- Oracle
- ► IBM DB2
- Hadoop
- Any JDBC driver

KNIME DATABASE NODES





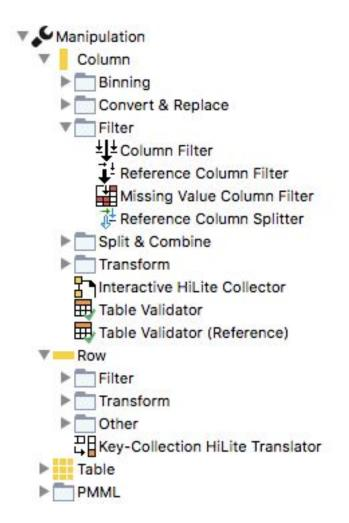
CORE DATA ANALYTICS FEATURES



KNIME DATA ANALYTICS LIFECYCLE



KNIME ETL FEATURES



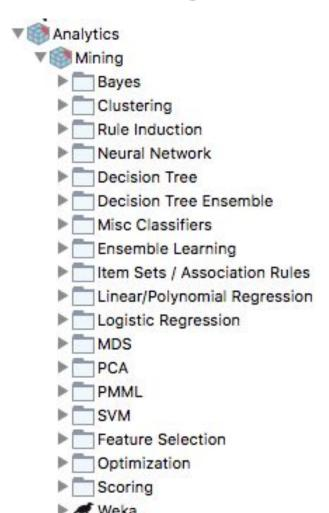
- Rule-based filtering and transformation
- Support for REGEX style replacements
- Map style reduction functions including statistical collapse
- Logical joins

KNIME STATISTICS

- ▼ (Analytics
 - ► Mining
 - ▼ ∑ Statistics
 - ► Mypothesis Testing
 - Cronbach Alpha
 - Standardized Cronbach Alpha
 - Rank Correlation
 - **L** Statistics
 - Crosstab
 - ∑ Value Counter
 - Linear Correlation
 - ▼ ↔ Distance Calculation
 - ▶ ⁶
 → Distance Functions
 - ▶ ... Distance Matrix

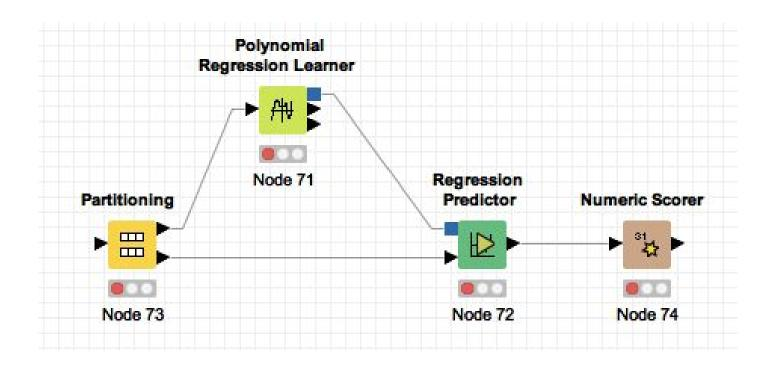
- "Statistics" node has base measures of distribution
- Linear correlation and dependency measures
- Many nodes also support statistical standards such as count, sum, mean, etc.

KNIME MACHINE LEARNING



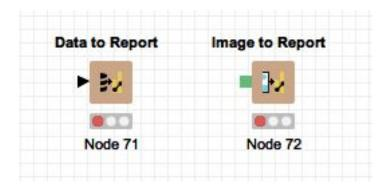
- Base KNIME supports most machine learning algorithms
- These are extended through partner implementations and scripting languages (R, Python, Weka, etc.)
- Data partitioning and multiple folds

KNIME Machine Learning



KNIME REPORTING

- Generates reports in office document formats, PDF, and HTML
- BIRT Tool as part of the Eclipse framework
 - Native part of the KNIME workbench
- Extends data visualization capabilities
- Auto-distribute by email, or publish to websites



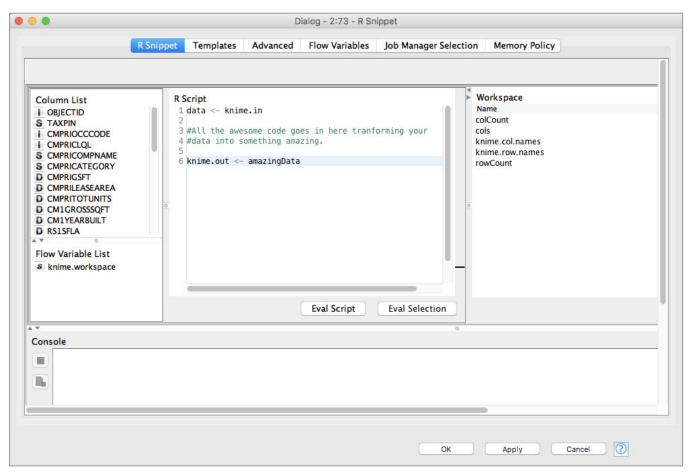
ENHANCEMENTS & EXTENSIONS



KNIME Enhancements

- Community Contributions
 - Third party approved KNIME nodes
- Integration for Popular Languages
 - Python, P, Java, Javascript, Perl

KNIME R INTEGRATION



WHAT IS R ANYWAY?

R is a programming language developed principally for data analytics and statistics.



Visit: https://www.r-project.org

R supports graphical representations as well, and has been extended to reporting and web applications

EXAMPLES:

- R Markdown
- Shiny

KNIME JAVASCRIPT INTEGRATION

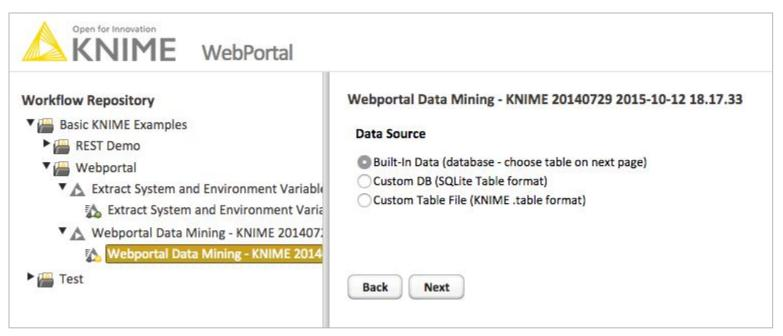
☐ Hide in wizard	Maximum number of rows: 2,500 (*)
Flow Variables	Dependencies
s knime.workspace	D3 - Version 3.5.5 JSFreeChart - Version 0.5.0 jQuery - Version 1.11.0 jQuery UI - Version 1.10.4
CSS	JavaScript
1 body { 2 font-family: sans-serif; 3 } 4 ln { 5 font-size: 1.5em; 6 font-weight: bold; 7 } 8 ln .success { 9 color: #006633; 10 font-weight: bold; 11 } 12 13 ln .failure { 14 color: #990000; 15 font-weight: bold; 16 } 17	<pre>var body = document.getElementsByTagName('body')[0]; var html = "chla-Data available? if (knimeDataTable) { html += '<div class="success">Data available. Node correctly cones of the cones of the correctly cones of th</div></pre>

COMMODITY EXTENSIONS

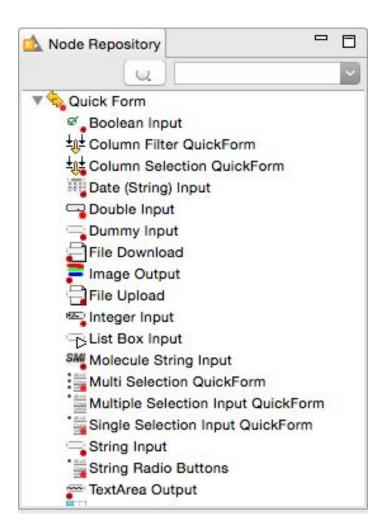


KNIME SERVER

- Teamspace: collaboration and shared routines
- "Chron jobs" and remote execution
- Inbuilt web-services for remote access, configuration, and execution (Parameterized URL execution calls)



KNIME WEBPORTAL



- End-User initiated workflows
- Generates a webpage to represent the workflow and options
- End-User selections configurable from inside workflows

INNOVATION & DATA ANALYTICS USE CASE



DATA ANALYTICS USE CASES

DATA AGGREGATION

- Combine data from different sources, local or remote
- ETL data into a single repository for querying/analytics

BUSINESS INTELLIGENCE

- Data intelligence and reporting over large aggregated datasets
- Automated reusable workflows for standardized reporting

DATA ANALYTICS USE CASES

PREDICTIVE ANALYTICS

- Discover patterns across time or entities
- Ability for insight across very large datasets

KNIME ANALYTICS

- Advantage of being a data agnostic aggregator
- Ability to work through very large datasets with little hardware
- Access to complex algorithms with easy tools

THANK YOU FOR WATCHING

Tax Management Associates appreciates your time.

Please Contact:

- Mark C. Cooke, Ph.D.
- 704.847.1234
- Mark.Cooke@tma1.com

Visit Our Website: www.tma1.com
Download KNIME: www.knime.org

